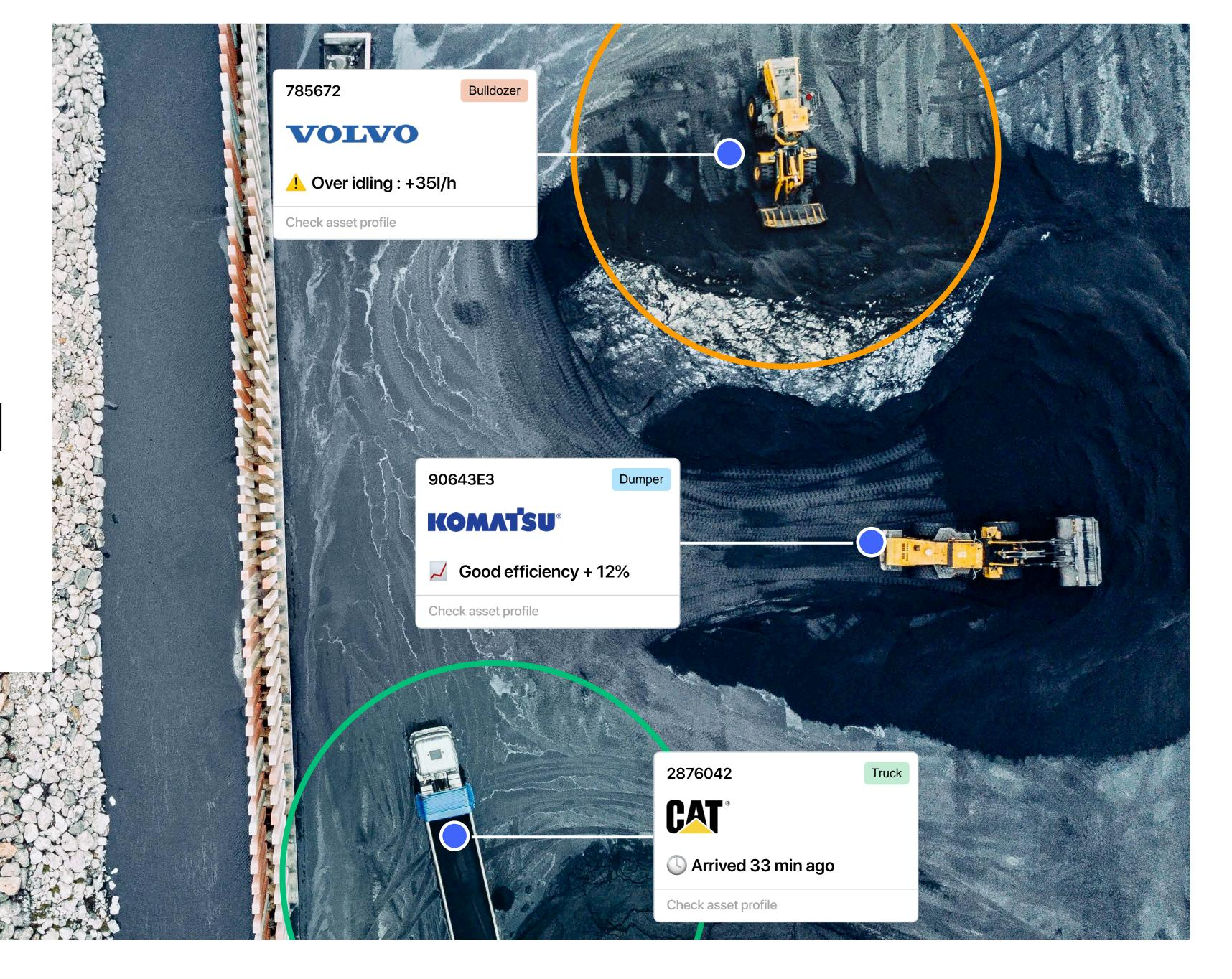
%hiboo

Hiboo helps industrial companies to collect, unify and act on their equipment data



The Issue

Productivity & digitization in construction





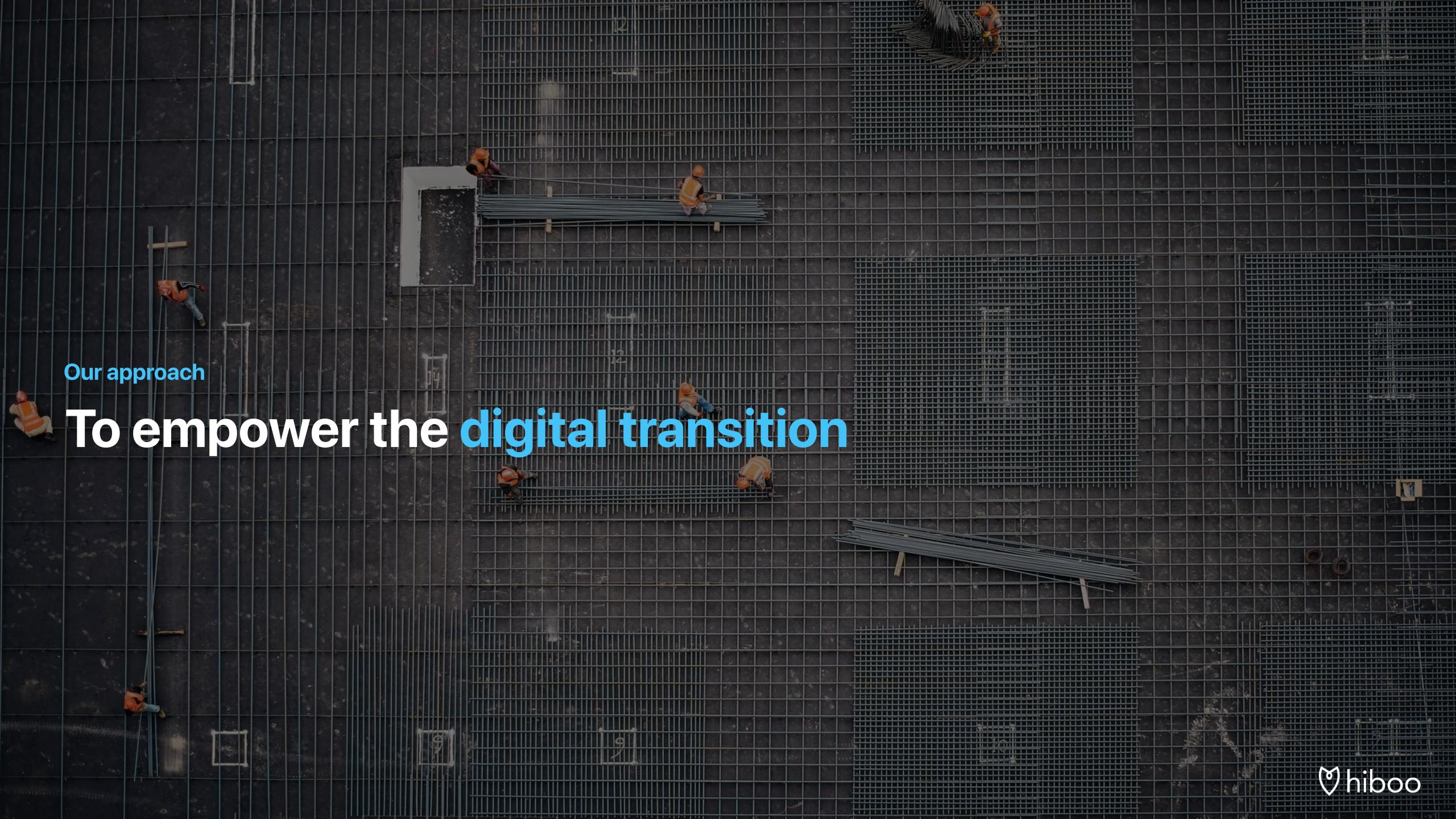
With a new kind of competition

And a new kind of customer and shareholders expectations



39% of global CO2 emissions is made by industrial market month





Our approach — To empower the digital transition

1. We collect all equipment data with the flip of a switch.















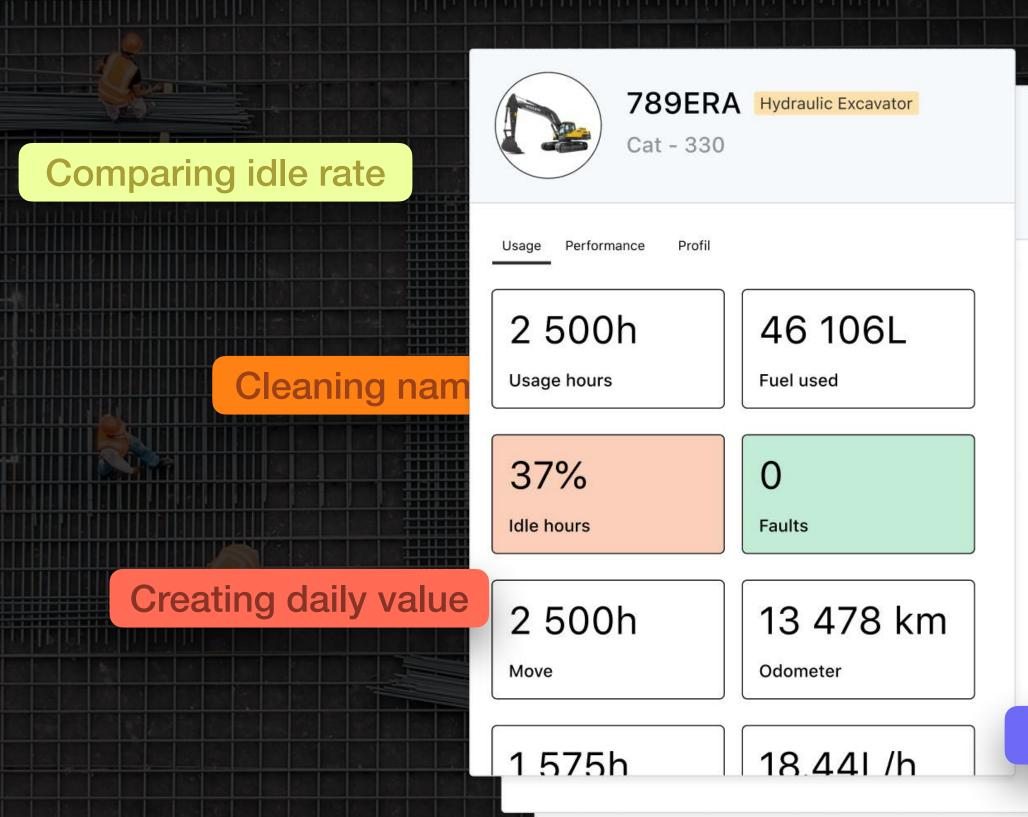




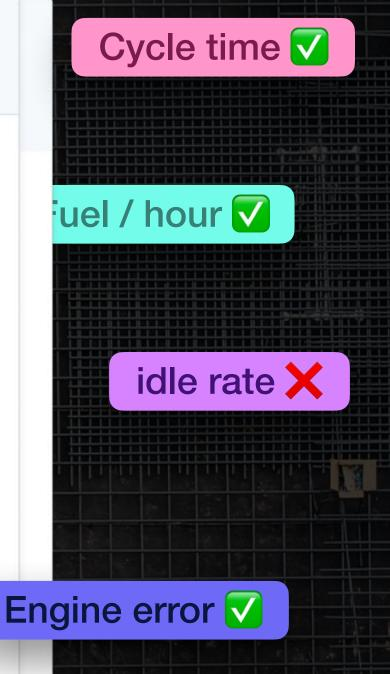


Our approach — To empower the digital transition

2. We guaranty the best data quality & decision making.



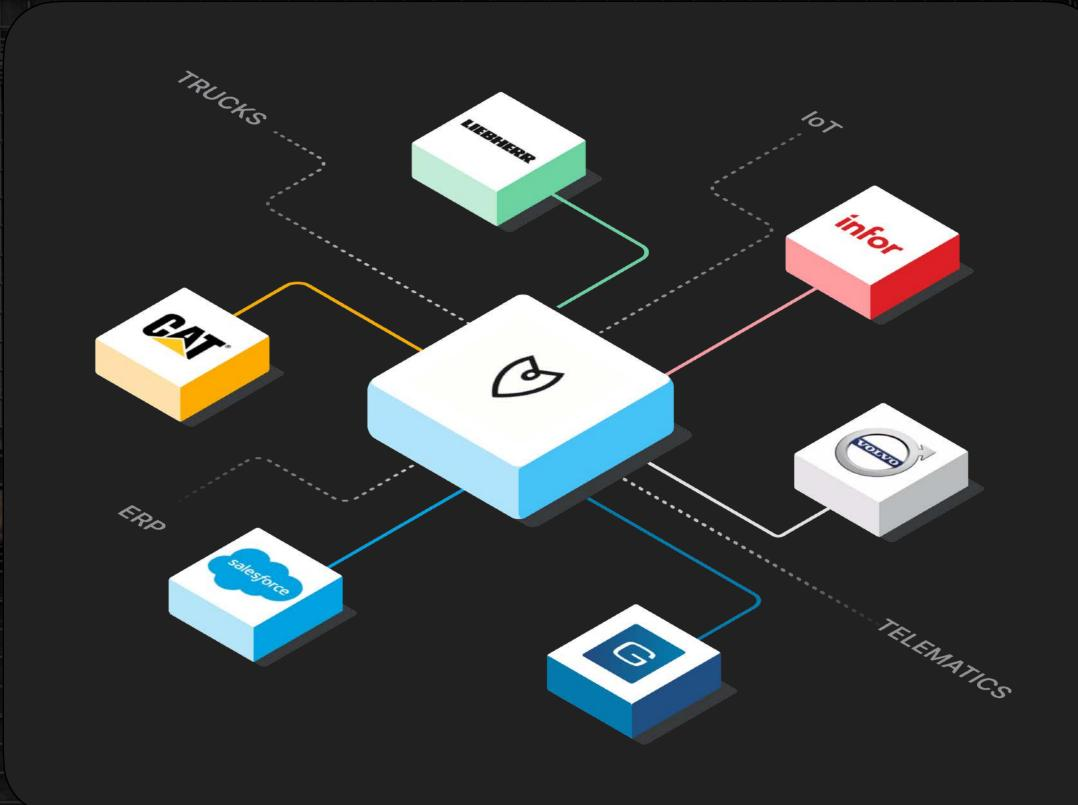
Updating status



Thiboo

Our approach — To empower the digital transition

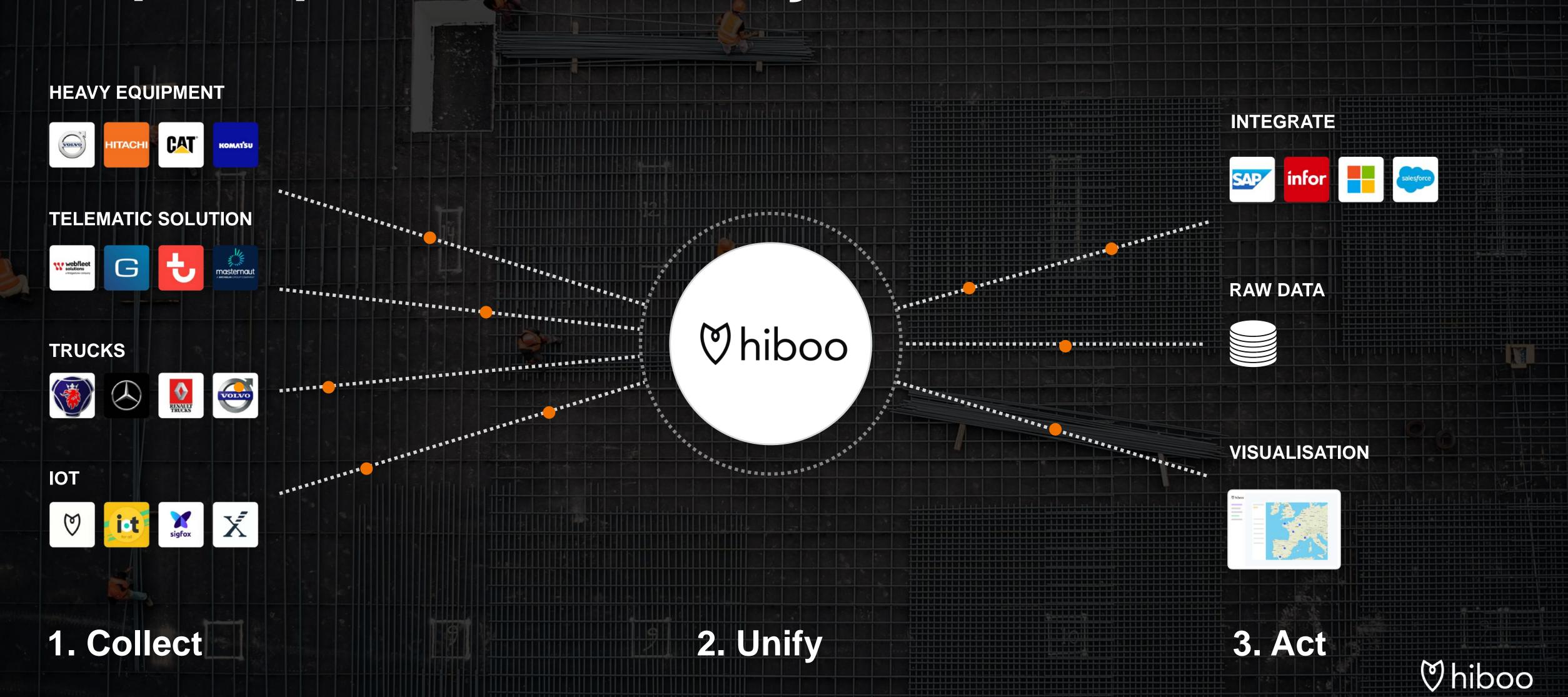
3. We liberate the data and make it available for different systems.





Our solution

Help companies collect, unify, and act on their data.



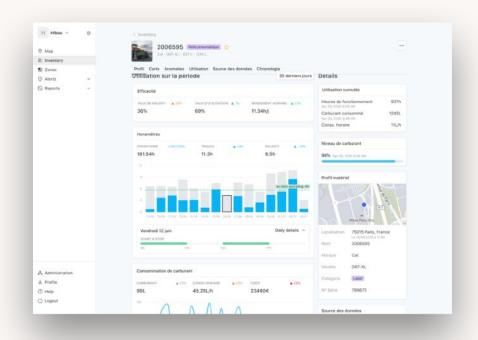


Our use cases — Built to empower every fleet

1. CONSTRUCTION

EIFFAGE

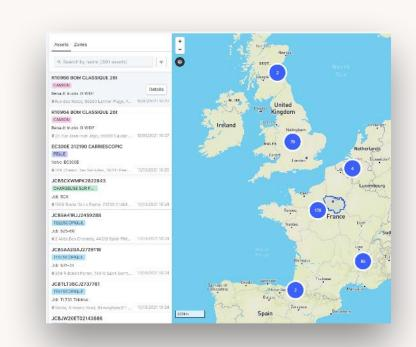
- Lower Idle rate
- Understand usage
- Reduce fuel
- ...



2. WASTE



- Reduce CO2 emissions
- Optimize truck routes
- Audit waste cycle
- ...

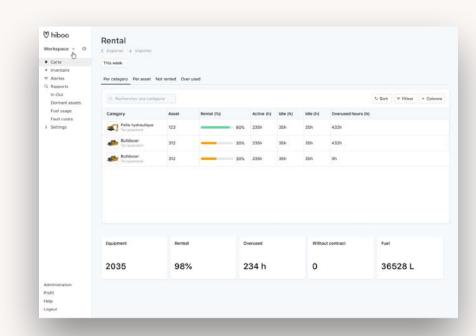


-2,6tn CO2 / asset / year

3. RENTAL



- Increase rental rate
- Track out of hours
- Trigger business alerts
- •

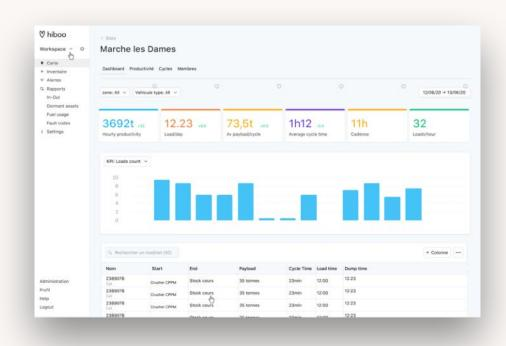


+ 15% rental rate / month

4. MINING



- Reduce cycle time
- Monitor speed
- Evaluate your productivity
- ...



+ 10% productivity





Hiboo help lead the way on the digital and green transition



Thierry Robert, Head of fleet, NGE

« With the support of Hiboo, we've reduced our idle time rate from 32% to 26% in just six month»

Carbon footprint:
-2,6tn CO2 / asset / year
eq. -2 cars out of French fleet



Savings

Why would you choose Hiboo?

- Pilot your CO2 emissions and dominate your Group objectives: -2,6tn CO2/asset/year
- ▶ Get unique operational insights : reduce idle rate and save 9k€/asset/year
- Reduce your insurance costs: up to 50% per year
- Save on IT costs: O€ of project development costs
- Accelerate your digital transition : get your data today



Our clients

Join industrial leaders who trust Hiboo



























+ 15 000 machines

Connected by Hiboo

+ 3M messages

Processed per month

+ 50 countries

From which Hiboo collects data





From our customer

Fleet directors, site manager and CEOs love it



« With the support of Hiboo, we've reduced our idle time rate from 32% to 26% in just six months »

Thierry Robert

Fleet Director, NGE Group



« Thanks to Hiboo, I can track my equipment location and detect unplanned activities. It is a huge time saver. »

David Demesure

Senior Business Manager, Engie



« Hiboo allows us to monitor idle hours by category of equipment, which is essential to optimize our productivity. »

Alain Bignon

Fleet Director, Vinci Terrassement



Our market

Big and SMB companies are interested

We have **inbound interest** from a growing number of companies that are sick of their data being lost, unused, locked-in...

- Loxam and ENCO want to change their pricing and CRM strategies thanks to real-time usage analysis of the machine.
- **Eiffage** wants to uses our data collection system to enable a robust preventive maintenance plan in their Infor ERP.
- Lhoist and Eramet want to use our data processing to produce fleet productivity KPI (av. cycle time, av. payload / cycle, speed performance...)
- Total seeks to improve its fuel deliveries by knowing the position of the machines and the fuel level



We are growing quickly

- + 20% monthly asset growth
- + 2 data sources per month

78
January 2019

15500+

April 2021



Our biggest strength

We're digital expert, data engineers & SaaS gurus



Clément Bénard Founder, CEO



François Jacob
Founder, CFO



Charles Bénard
Founder, CPO

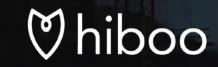


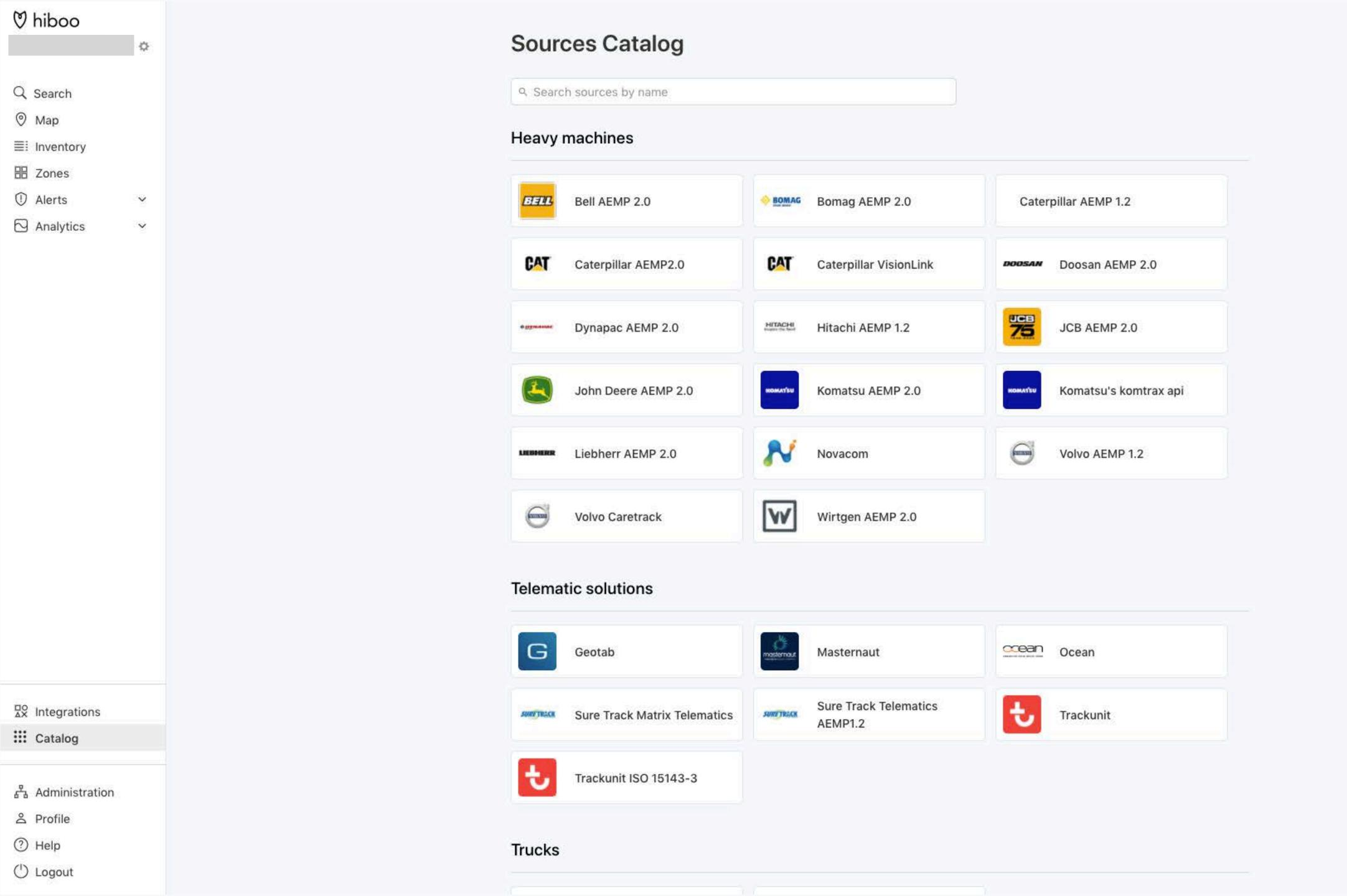
Adlen Afane

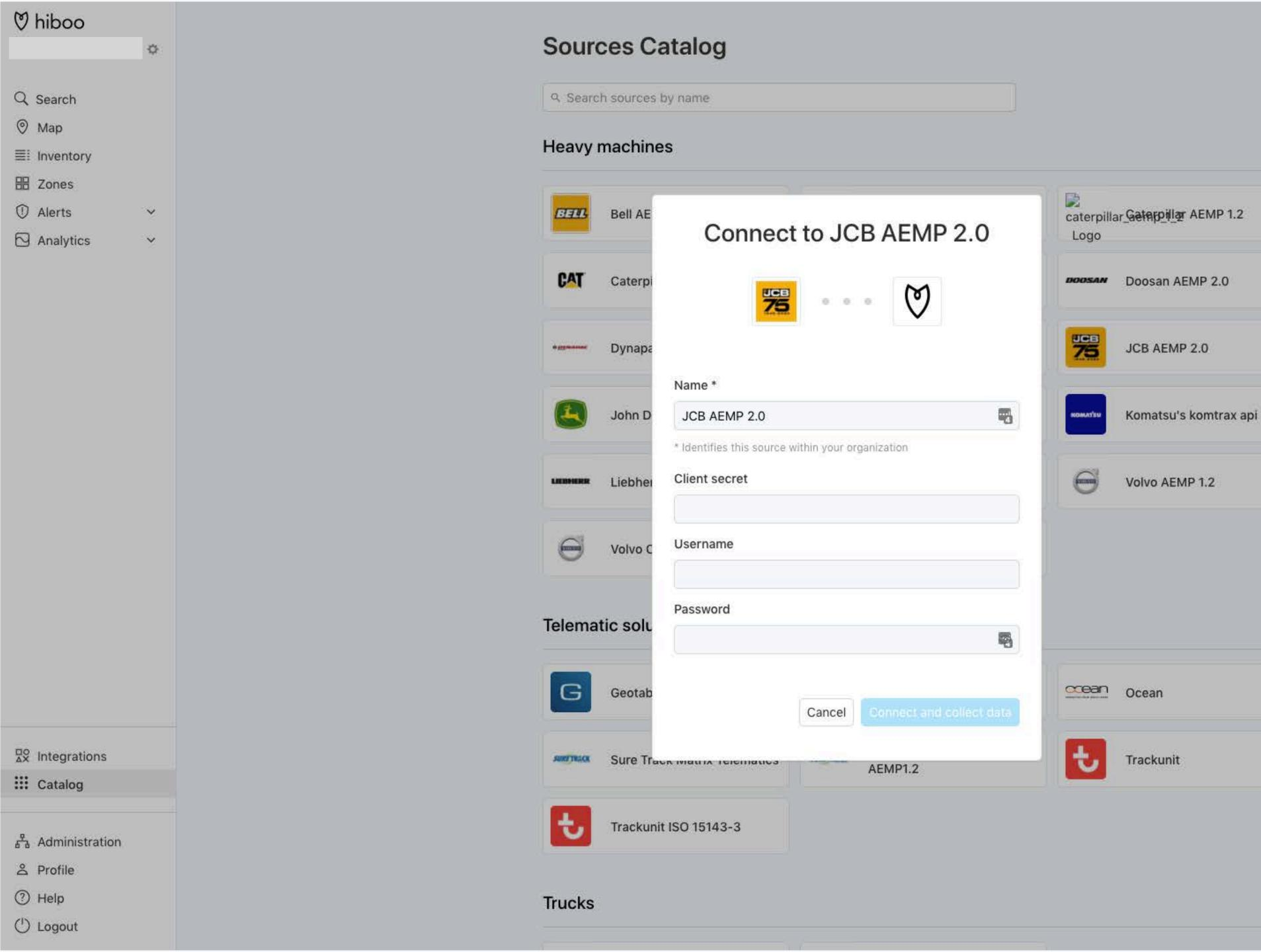
After two years in industrial equipment analysis, we know the tools, APIs and people

We are a team of **16 talented people**, dedicated to our mission, to **build the product and a brand**

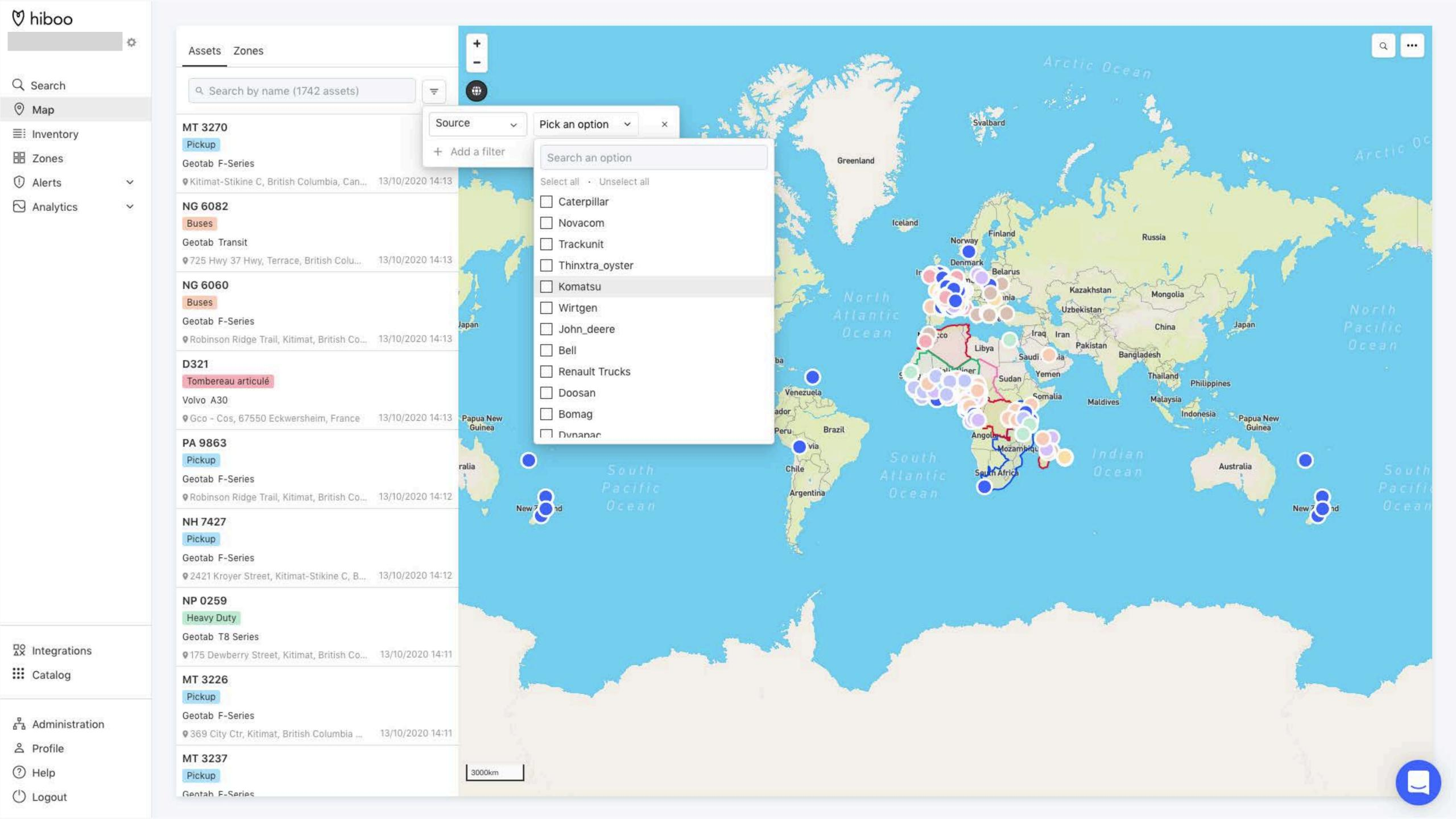
2021 is the year of our acceleration with the preparation of our next **fund raising** to accelerate our growth and put **fuel** in our engine, expected in **July 2021**

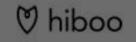












Fileet

Pickup

Stab F-Series

Simat-Stikine Co

NG 6082

Buses

Geotab Transit

♥725 Hwy 37 Hwy, Terrace, Briti

NG 6060

Geotab F-Series

O Robinson Ridge Trail, Kitimat, E

D321

Volvo A30

OGco - Cos, 67550 Eckwershein

PA 9863

Pickup

Geotab F-Series

O Robinson Ridge Trail, Kitimat, B

NH 7427

NP 0259

? Help

(Logout

& Profile

Integrations

品 Administration

::: Catalog

Assets Zones

9 Search by name (1742

MT 3270

Pickup

Buses

Tombereau articulé

Pickup

Geotab F-Series

• 2421 Kroyer Street, Kitimat-Stil

Heavy Duty

Geotab T8 Series

9 175 Dewberry Street, Kitimat, B

MT 3226

Pickup

Geotab F-Series

9 369 City Ctr, Kitimat, British Co

MT 3237

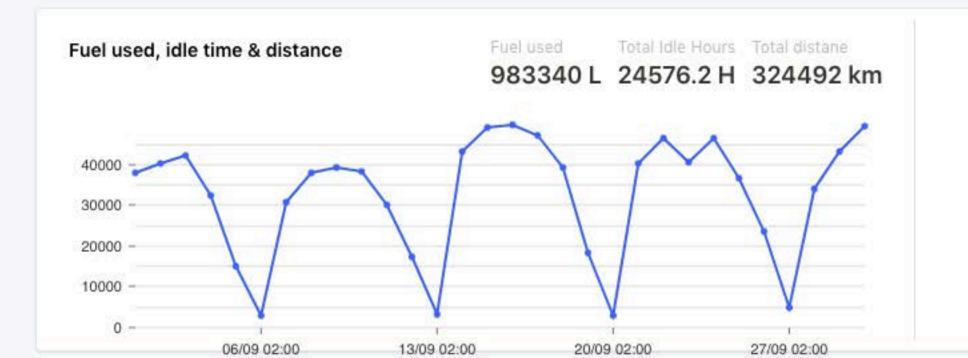
Pickup

Gentah F-Series

Asset usage

E.

3000km



09/01/2020 - 09/30/2020

₹ Filter

Fuel efficiency (average)

13.63 L/H

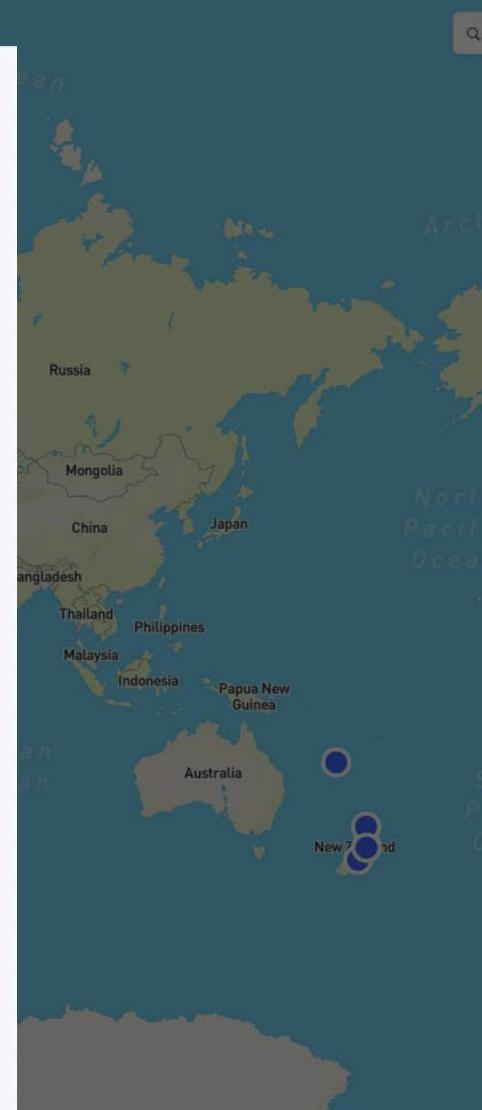
Liters used / Total hours of use

30.51%

Idle percent



Name	Model	Fuel used↓	Usage hours	Production Hours	Idle Hours	Idle percent	Hourly consum
D38879 Cat	349D2L	16 641.6 L	483h 0m	365h 9m	117h 51m	24.4 %	34.5
SE069 Cat	631G	8 605.7 L	146h 6m	138h 15m	7h 51m	5.4 %	58.9
D30023 Cat	349D2L	8 085.2 L	189h 56m	160h 20m	29h 36m	15.6 %	42.6
P468 Cat	349D2L	7 054.1 L	162h 29m	130h 38m	31h 51m	19.6 %	43.4
P412 Cat	349ELVG	7 009.2 L	134h 29m	115h 47m	18h 42m	13.9 %	52.1
P406 Volvo	EC380D	6 992.1 L	187h 18m	153h 13m	34h 4m	18.2 %	37.3
D48860 Cat	966L	6 593.7 L	378h 4m	293h 25m	84h 39m	22.4 %	17.4
P410 Volvo	EC380D	6 318.7 L	191h 0m	167h 31m	23h 28m	12.3 %	33.1
P415 Volvo	EC480D	6 127.5 L	148h 12m	122h 3m	26h 9m	17.6 %	41.4
D30025 Cat	349D2L	6 085.1 L	213h 44m	159h 26m	54h 18m	25.4 %	
D81089 Cat	740	6 053.3 L	214h 31m	110h 13m	104h 18m	48.6 %	







How do we make money?

Starter Plan



Start now

Pro Plan



€ Per-Equipment / month

Enterprise Plan



Start now

